UNIVERSITY OF NORTH BENGAL

Accredited by NAAC with Grade B++

Dr. Debasis Dutta

Controller of Examinations Phone: +91-0353-2776365 E-mail: *nbuce@nbu.ac.in*



समानो मन्त्रः समितिः समानी

P.O- North Bengal University Raja Rammohanpur Dist. Darjeeling, West Bengal India, Pin- 734013

Website: www.nbu.ac.in

Ref No.: 3193/B/CE-2023 Dated: 12/10/2023

GENERAL INSTRUCTIONS & GUIDELINES FOR THE STUDENTS TO GENERATE ABC ID

This is to inform all the students concerned that the University of North Bengal has implemented Academic Bank of Credits in response to letter no. D.O.F No. 1-1/2022(ABC) dated 13/05/2022 issued by the University Grants Commission (UGC) to manage the Academic records & credits earned by the students of this University.

Henceforth, we request all students to register themselves with the Academic Bank of Credits at www.abc.gov.in and obtain a unique ABC ID. It is mandatory for filling in examination form and appearing in semester examinations. We would like to emphasize that hard copies of marksheets will not be issued to those candidates who fail to submit their ABC ID during the examination form filling process.

To get more information and register yourself with the Academic Bank of Credits (ABC) and obtain a unique ABC ID please click on the following link: https://exam.nbu.ac.in/exr/nad_cell.aspx or follow the steps given below:

- Step 1: Visit the official website of the Academic Bank of Credits at www.abc.gov.in .
- Step 2: Click on the "Student Registration" option available on the homepage.
 - If you are already having a Digilocker account, sign in
- Step 3: For new user, click "Sign Up for Meri Pehchaan"
 - Enter mobile number, and click "Generate OTP". Submit the OTP and click on Verify.
 - Fill all necessary details such as Full Name, Date of Birth, Gender etc. in the registration form.
 - Create a username, Pin (6 digits numerical) & confirm the Pin again.
 - check the option "I consent to Meri Pehchan terms of use" and click on verify
- Step 5: Insert your Aadhaar Number to verify your account with Aadhaar and click on Continue.
- Sep 6: Insert the OTP received on your registered mobile number and click on Submit.
- Step 7 Select your Institution type "University" & Selected your Institution name "University of North Bengal" and click on submit.
- Step 8: Once you complete the process, you will see your unique ABC ID on your dashboard. Note down your ABC-ID for filling in the examination forms and share the same with your Department/College.

Controller of Examinations
University of North Bengal

UNIVERSITY OF NORTH BENGAL

Accredited by NAAC with Grade B++

Dr. Debasis Dutta

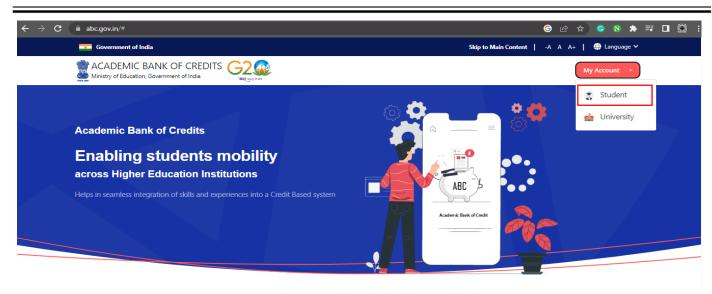
Controller of Examinations Phone: +91-0353-2776365 E-mail: *nbuce@nbu.ac.in*



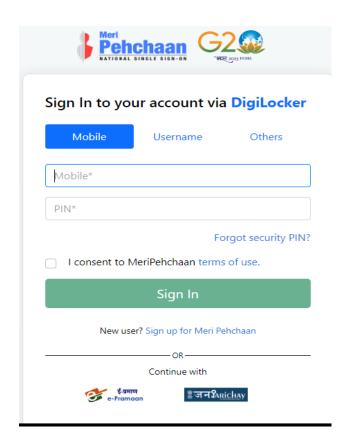
समानो मन्त्रः समितिः समानी

P.O- North Bengal University Raja Rammohanpur Dist. Darjeeling, West Bengal India, Pin- 734013

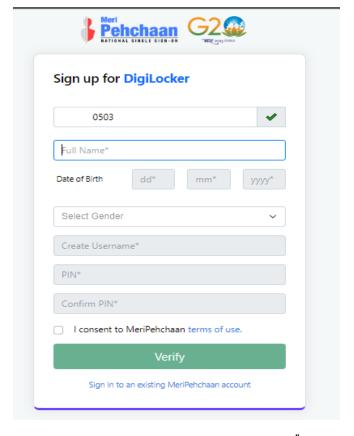
Website: www.nbu.ac.in



Sept-1: To create ABC-ID open the website www.abc.gov .in the browser. Click on My Account Tab. Select Student option.



Step- 1: If you are already having a digilocker account, sign in.



Step-3: For new user, click "Sign Up for Meri Pehchaan". Fill all the required fields and click on verify.

UNIVERSITY OF NORTH BENGAL

Accredited by NAAC with Grade B++

Dr. Debasis Dutta

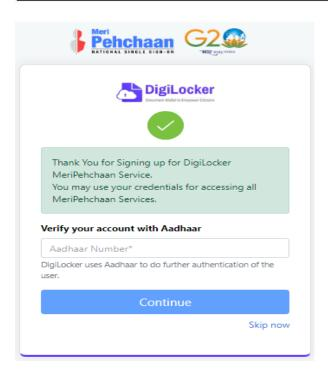
Controller of Examinations Phone: +91-0353-2776365 E-mail: *nbuce@nbu.ac.in*



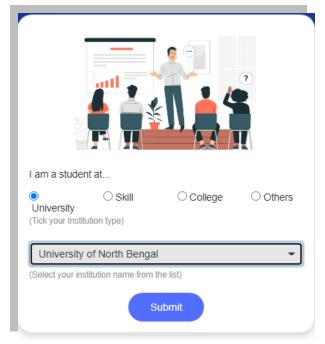
समानो मन्त्रः समितिः समानी

P.O- North Bengal University Raja Rammohanpur Dist. Darjeeling, West Bengal India, Pin- 734013

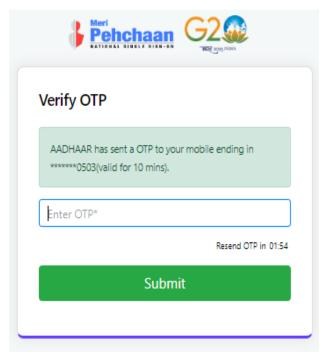
Website: www.nbu.ac.in



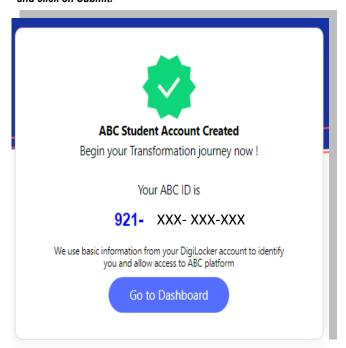
Step-4: Insert your Aadhaar Number to verify your account with Aadhaar and click on Continue.



Step-5: Select your Institution type "University" & Institution name "University of North Bengal" and click on submit.



Step- 5: Insert the OTP received on your registered mobile number and click on Submit.



Step-6: Congratulation! You have successfully created your ABC ID. Note it down for your future reference.